

FEATURES

- $2.4V \sim 7.0V$ Power supply.
- Low shutdown current at 0.1uA (Typical).
- Low quiescent current at 90.0uA (Typical).
- Adjustable Output Voltage to -40V.
- 60KHz ~ 160KHz Switching Frequency.
- High Efficiency with Low Cost External PNP Bipolar Transistor.
- Pulse Frequency Modulation Maintains High Efficiency (80%).
- Lead free and green package available. (RoHS Compliant)
- Space Saving Package : - 8-pin SOP package.

GENERAL DESCRIPTION

The LY1152 is a high performance inverting DC/DC controller, and the LY1152 designed to drive an external power switch to generate adjustable negative voltages. Output voltage can be scaled to -40V.

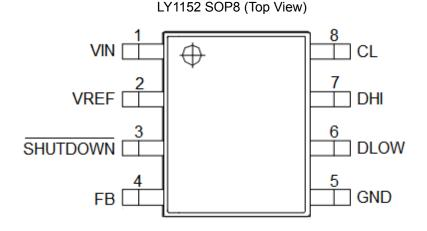
The LY1152 quiescent current is about 90.0uA and shutdown mode current can be reduced to 0.1uA. In the LCD bias contrast application, efficiency of 80% can be achieved with low cost PNP bipolar transistor drivers.

The LY1152 switching frequency can be around 60KHz to 160KHz range, and small size package is ideally suited for powered portable equipments.

APPLICATION

- Negative Voltage Supply.
- Negative LCD Contrast Bias for
 Portable Data Collection Terminals.
 - Notebook Computers.

PIN CONFIGURATION



Lyontek Inc. reserves the rights to change the specifications and products without notice. 2F, No.17, Industry E . Rd. II, Science-Based Industrial Park, Hsinchu 300, Taiwan TEL: 886-3-6668838 FAX: 886-3-6668836

1



PIN DESCRIPTION

SYMBOL	PIN NO	DESCRIPTION		
VIN	1	Power supply input		
VREF	2	Reference output (1.22V). ^{*1}		
SHUTDOWN	3	Shutdown the device.(when low level is enable)*2		
FB	4	Feedback signal input to sense ground.*3		
GND	5	Ground.		
DLOW	6	Driver sinking output. ^{*4}		
DHI	7	Driver sourcing output. ^{*5}		
CL	8	Current-limit input. ^{*6}		

(*1): Bypass with 0.047uF capacitor to GND, Sourcing capability is guaranteed to be greater than 250uA.

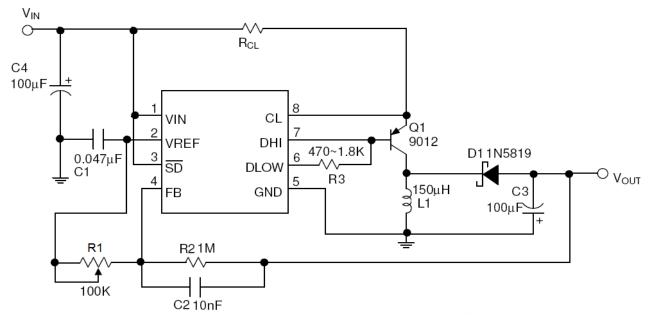
- (*2) : >1.5V = operation mode, GND = shutdown, In shutdown mode DLOW and DHI pins are at high level.
- (*3) : Connecting a resistor R2 to Vout and a resistor R1 to VREF pin yields the output voltage: Vout = -(R2/R1) x VREF

PS: recommend R1 and R2 use 1% precision resistors to get accurate Vout voltage.

- (*4) : When using an external PNP bipolar transistor, connect a resistor R3 from this pin to DHI. R3 value depends on V_{IN}, inductor and PNP bipolar transistor. By adjusting the R3 value, efficiency can be optimized.
- (*5) : Connect to base of the PNP bipolar transistor.
- (*6) : This pin clamps the switch peak current to prevent over-current damage to the external switch. The RcL resistor equation:

<u>**R**</u> = V / I = 100mV(CL Threshold) / 100mA(the current(100mA) depend on user) <u>**R**</u> = 1 Ω , (so the RCL resistor use 1 Ω).

APPLICATION CIRCUIT

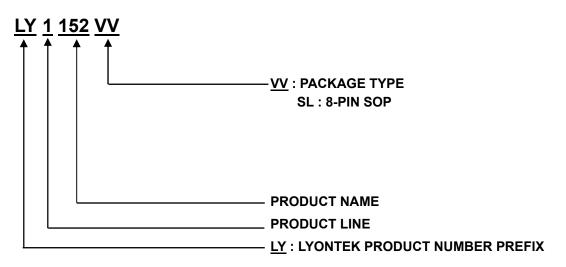




Lyontek Inc. reserves the rights to change the specifications and products without notice. 2F, No.17, Industry E . Rd. II, Science-Based Industrial Park, Hsinchu 300, Taiwan TEL: 886-3-6668838 FAX: 886-3-6668836



ORDERING INFORMATION



ABSOLUTE MAXIMUM RATINGS*

PARAMETER	SYMBOL	RATING	UNIT
Supply Voltage	Vdd	7.0	V
Operating Temperature	TA	-40 to 85 (I grade)	°C
Storage Temperature	Tstg	-65 to 150	°C
Junction Temperature	Тјмах	125	°C
Soldering Temperature (under 10 sec)	TSOLDER	260	°C

ELECTRICAL CHARACTERISTICS

Refer to Typical Application Circuit.

PARAMETER	TEST CONDITION	MIN.	TYP.	MAX.	UNIT
Input voltage	-	2.4	-	7.0	V
Quiescent Current	V _{FB} = -50mV	-	90	-	uA
Shutdown Current	VSHUTDOWN = 0V	-	0.1	1.0	μA
Shutdown Threshold	-	-	1.5	-	V
CL Threshold	-	-	100	-	mV
VREF Voltage		1.20	1.22	1.24	V
Vout Voltage	Vout= -(R2/R1) x V _{REF}	0.98xVout	Vout	1.02xVout	V
VREF Source Current	-	250	-	-	uA

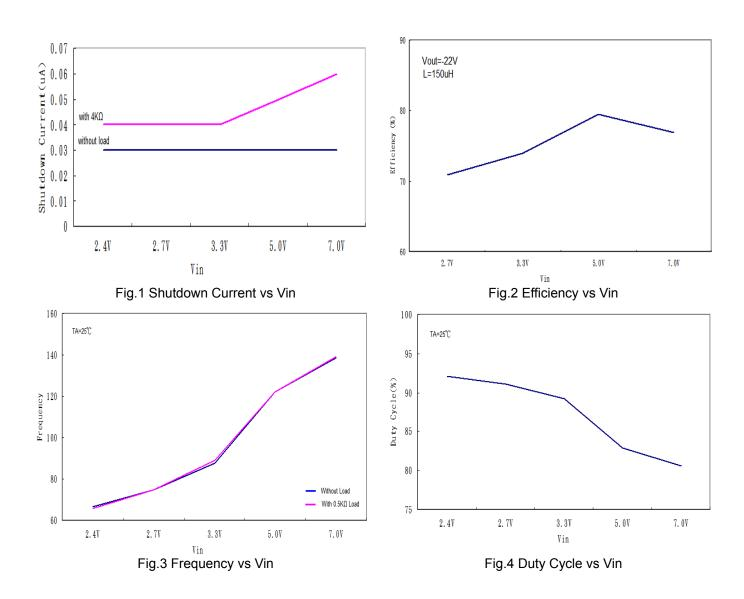
(*7) : Recommend R1 and R2 using 1% precision resistors to get accurate Vout voltage ; VREF and Vout spec. are specified by the data of production tester (VIN=5.0V, TA=25°C).



LY1152 Inverting DC/DC Controller (SOP)

Rev. 1.3

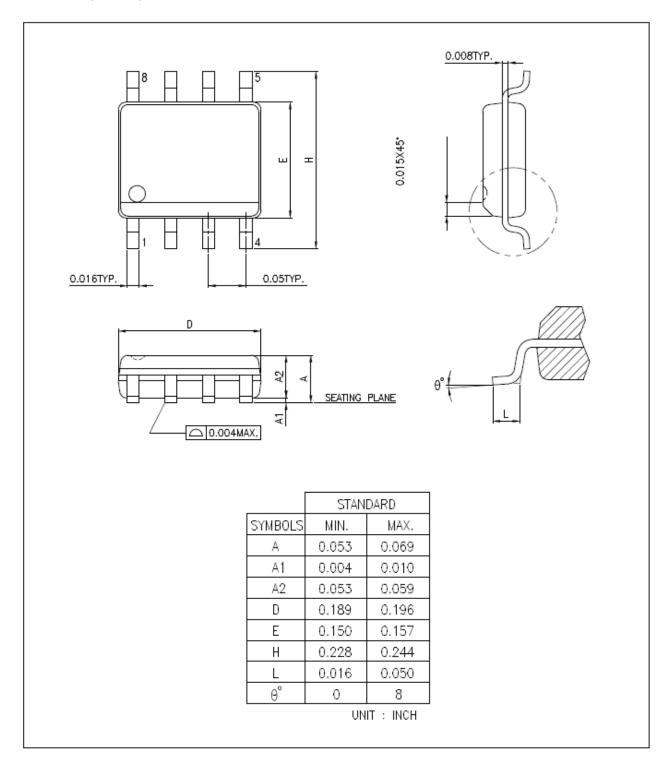
TYPICAL PERFORMANCE CHARACTERISTICS





PACKAGE OUTLINE DIMENSION

8-PIN SOP (150 mil) PACKAGE OUTLINE DIMENSION :



Lyontek Inc. reserves the rights to change the specifications and products without notice. 2F, No.17, Industry E . Rd. II, Science-Based Industrial Park, Hsinchu 300, Taiwan TEL: 886-3-6668838 FAX: 886-3-6668836